

PREMIER PROFESSIONAL OFFICE BUILDING AVAILABLE FOR SALE OR LEASE



250 HADDONFIELD BERLIN ROAD | GIBBSBORO, NJ













250 HADDONFIELD BERLIN ROAD I GIBBSBORO, NJ

PROPERTY DESCRIPTION

Location 250 Haddonfield Berlin Road

Gibbsboro, NJ 08043

Size / SF Available 38,000 SF

Lease Price \$14.00/SF (NNN)

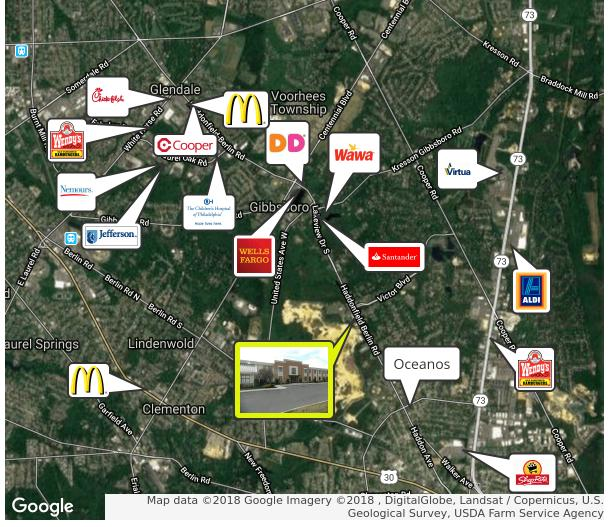
Sale Price \$2,300,000

Signage Building and monument tenant signage

Property / Area Description

 +/- 38,000 SF professional office building located on highly traveled business corridor of Route 561 (Haddonfield-Berlin Road)

- Ideal location for company headquarters
- Over 198 parking spaces available
- Convenient access to Route 70, 73 and 295
- 25 foot ceiling height in most of the building



Contact Us

Phil Costa Senior Advisor 609 680 4942 phil.costa@wolfcre.com


follow us:









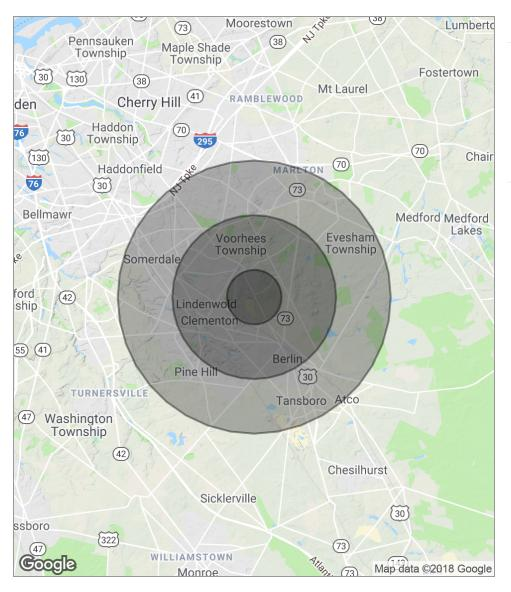






250 HADDONFIELD BERLIN ROAD I GIBBSBORO, NJ

DEMOGRAPHICS MAP



POPULATION	1 MILE	3 MILES	5 MILES
Total population	5,672	58,593	170,744
Median age	38.5	39.6	39.5
Median age (male)	38.8	38.3	38.0
Median age (Female)	38.2	40.4	40.7
HOUSEHOLDS & INCOME	1 MILE	3 MILES	5 MILES
HOUSEHOLDS & INCOME Total households	1 MILE 1,925	3 MILES 21,131	5 MILES 64,690
Total households	1,925	21,131	64,690

^{*} Demographic data derived from 2010 US Census

he foregoing information was furnished to us by sources which we deem to be reliable, but no warranty or representation is made as to the accuracy thereof. Subject to correction of errors, omissions, change of price, prior sale or withdrawal from market without notice

