

## HIGHLY VISIBLE WESTMONT PROPERTY FOR SALE



# 206-208 HADDON AVENUE I WESTMONT, NJ



Wolf Commercial Real Estate
WWW.WOIFCRE.com





## 206-208 HADDON AVENUE I WESTMONT, NJ

Available SF: Sale Price:	2 lots and 1 existing +/- 6,200 SF building \$775,000
Parking:	Parking for 25 vehicles and additional off-street parking
Signage:	Building and pylon signage available
PROPERTY OVERVIEW	

2 prime lots for sale, 6,200 SF building on busy Haddon Avenue in Westmont, NJ.

#### LOCATION OVERVIEW

Premier location available for sale

Highly visible building on highly traveled Haddon Avenue

Directly across the street from the new Haddon Towne Center

Walking distance to Westmont PATCO station

Full basement - the entire length of building with walkout loading dock


Two (2) restrooms - one (1) on each floor

Multiple opportunities possible for retail, restaurant or redevelopment

Close proximity to Philadelphia, Routes 38, 70 & 130 and 15 minutes from Philadelphia via The Ben Franklin Bridge

Centrally located around award-winning restaurants as well as retail shopping on Haddon Avenue and Kings Highway

Ryan Barikian Senior Associate 856.857.6307 ryan.barikian@wolfcre.com hip, NJ 08108 0 SF building \$775,000 atreet parking hage available



## follow us: 🗗 🕒 🛅 🙆

The foregoing information was furnished to us by sources which we deem to be reliable, but no warranty or representation is made as to the accuracy thereof. Subject to correction of errors, omissions, change of price, prior sale or withdrawal from market without notice

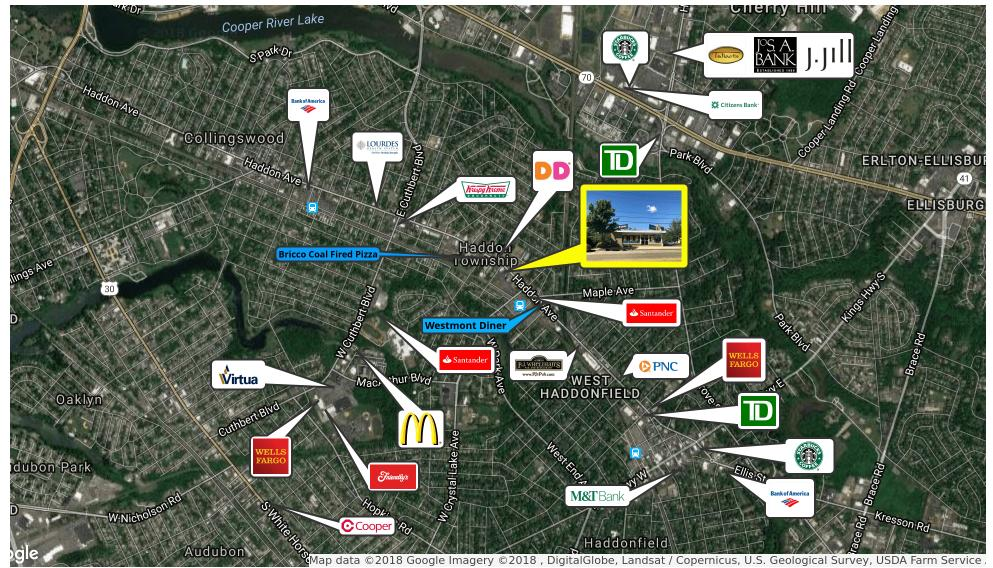


Wolf Commercial Real Estate
WWWWWOIfCRE.com

MARLTON, NJ | PHILADELPHIA | KING OF PRUSSIA, PA



#### **RETAILER MAP**



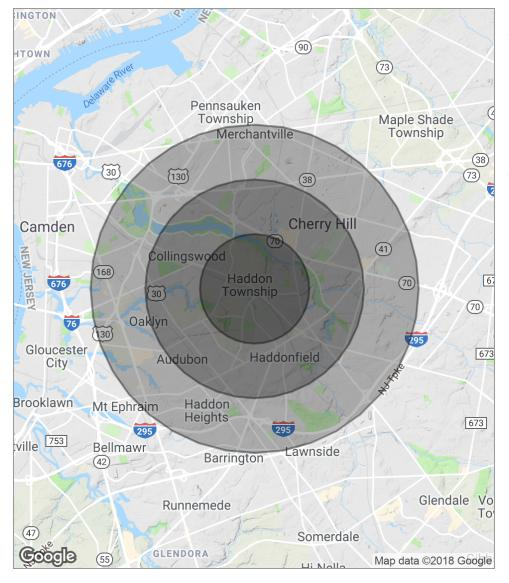


# Wolf Commercial Real Estate WWWWWOIfCRE.com

## MARLTON, NJ | PHILADELPHIA | KING OF PRUSSIA, PA



### **DEMOGRAPHICS MAP**



POPULATION	1 MILE	2 MILES	3 MILES
Total population	21,059	93,012	184,414
Median age	35.3	32.8	33.3
Median age (male)	32.6	30.5	31.3
Median age (Female)	37.3	35.1	35.1
HOUSEHOLDS & INCOME	1 MILE	2 MILES	3 MILES
HOUSEHOLDS & INCOME Total households	<b>1 MILE</b> 8,742	<b>2 MILES</b> 35,339	<b>3 MILES</b> 67,515
Total households	8,742	35,339	67,515

\* Demographic data derived from 2010 US Census

nation was furnished to us by sources which we deem to be reliable, but no warranty or representation is made as to the accuracy thereof. Subject to correction of errors, omissions, change of price, prior sale or withdrawal from market without notice



The forego

# Wolf Commercial Real Estate WWWWWOIfCRE.com

### MARLTON, NJ | PHILADELPHIA | KING OF PRUSSIA, PA